











**VISION** (2017, 2016) **INVICTUS** (2016) **RODI ART** (2015, 2013)

The focus on product improvement, based on investment in design and technological innovation, allowed us to achieve some of the most important product design awards over the last few years.

RODI's commitment to excellence is directed to you.

#### **RECOGNIZED BY THE BEST WORLD BRANDS**





red<mark>dot</mark> award 2016 winner

DESIGN AWARD

201





Design Award SPECIAL MENTION 2015





reddot design award winner 2013



adius

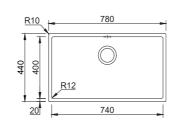
Box Lux range is defined by its design with straight lines bowls, **12mm radius** and 200mm of

# **BOX LUX 74**



| EXTERNAL MEASURE | 780x440mm     |
|------------------|---------------|
| BOWL MEASURE     | 740x400mm     |
| DEPTH            | 200mm         |
| CABINET SIZE     | 900mm         |
|                  | 08N1AM10621A0 |

(sur)



# BOX LUX 50 COPPER EXTERNAL MEASURE 540x440mm



| BOWL MEASURE |        |  |
|--------------|--------|--|
| DEPTH        |        |  |
| CABINET SIZE |        |  |
|              | COPPER |  |

# **BOX LUX 50 GREY**

| EXTERNA | L MEASURE |
|---------|-----------|
| BOWL ME | ASURE     |
| DEPTH   |           |
| CABINET | SIZE      |
|         | GREY      |
|         |           |



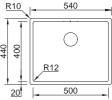


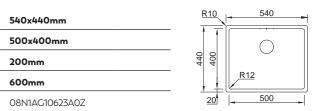


### BOX LUX

5











### **UNA 40**



| BOWL MEASURE | 400x400mm     |
|--------------|---------------|
| DEPTH        | 200mm         |
| CABINET SIZE | 500mm         |
|              | 18U8EES0621A0 |

**UNA 50** 



| EXTERNAL MEASURE  | 54  |
|-------------------|-----|
| BOWL MEASURE      | 50  |
| DEPTH             | 20  |
| CABINET SIZE      | 60  |
|                   | 181 |
| PACK UNA + VERSUS |     |

# UNA 46



| EXTERNAL M        | 1EASURE  | 450x505mm     |
|-------------------|----------|---------------|
| BOWL MEAS         | URE      | 400x400mm     |
| DEPTH             |          | 200mm         |
| CABINET SIZ       | E        | 500mm         |
|                   | POLISHED | 18U8LFS082EAC |
| PACK UNA + VERSUS |          |               |

UNA 57



| 550x505mm     |
|---------------|
| 500x400mm     |
| 200mm         |
| 600mm         |
| 18U8LJS082EAC |
|               |

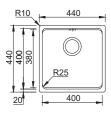
PACK UNA + VERSUS







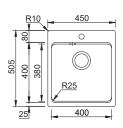
7

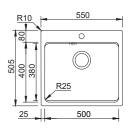


540

500











# **OKIO LINE 78**



| EXTERNAL MEASURE | 78  |  |
|------------------|-----|--|
| BOWL MEASURE     | 34( |  |
| DEPTH            |     |  |
| CABINET SIZE     |     |  |
| NOT POLISHED     | 06  |  |

# **OKIO LINE 78 BB**



| EXTERNAL MEASURE | 780x435mm         |  |
|------------------|-------------------|--|
| BOWLS MEASURE    | 340x370/340x370mm |  |
| DEPTH            | 140mm             |  |
| CABINET SIZE     | 800mm             |  |
|                  | 06F6DC20021A0     |  |

#### **OKIO LINE 100**



| EXTERNAL MEASURE | 100 |  |
|------------------|-----|--|
| BOWLS MEASURE    | 340 |  |
| DEPTH            |     |  |
| CABINET SIZE     |     |  |
| NOT POLISHED     | 06  |  |

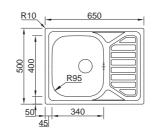
## **OKIO LINE 65**



| EVTEDNAL | MEACLIDE | (FO. FOO |
|----------|----------|----------|

| EXTERNAL MEASURE | 650x500mm |
|------------------|-----------|
| BOWL MEASURE     | 340x400mm |
| DEPTH            | 160mm     |
| CABINET SIZE     | 450mm     |

NOT POLISHED 06F7KD1P321A0



# SKYPPER



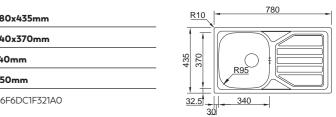
| EXTERNAL MEASURE | 600 |
|------------------|-----|
| BOWLS MEASURE    | 340 |
| DEPTH            | 150 |
| CABINET SIZE     | 600 |
| POLISHED         | 16A |

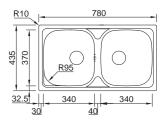






9





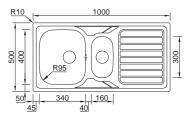
#### 00x500mm

40x400/160x300mm

0/90mm

00mm

F7KL4P321A0



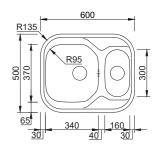
#### 0x500mm

0x370/160x300mm

0/90mm

0mm

A7KC40321A0





# SINGLE BOWLS







## **PIO REDONDO**



| EXTERNAL MEASURE | Ø510mm        |
|------------------|---------------|
| BOWL MEASURE     | Ø390mm        |
| DEPTH            | 175mm         |
| CABINET SIZE     | 600mm         |
| NOT POLISHED     | 06A6LG1002EA0 |

# **PIO MITHUS**



| EXTERNAL MEASURE | Ø419mm    |
|------------------|-----------|
| BOWL MEASURE     | Ø385mm    |
| DEPTH            | 175mm     |
| CABINET SIZE     | 450mm     |
| NOT POLISHED     | 06A7C1100 |

### **NEW MANAUS**



| EXTERNAL MEASURE | 480x480mm    |
|------------------|--------------|
| BOWL MEASURE     | 400x340mm    |
| DEPTH            | 160mm        |
| CABINET SIZE     | 500mm        |
|                  | 06G7BJ1002EA |

# ACQUAVIVA



| EXTERNAL MEASURE | 550x450mm     |
|------------------|---------------|
| BOWL MEASURE     | 500x400mm     |
| DEPTH            | 230mm         |
| CABINET SIZE     | 600mm         |
| POLISHED         | 1627FF10021A0 |



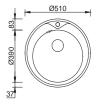


### SINGLE BOWLS



11







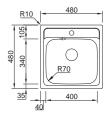
| • | 7 | п |   | III |  |
|---|---|---|---|-----|--|
|   | _ | _ | _ | _   |  |

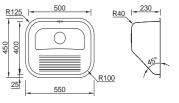
# /5mm

#### 50mm

6A7C110021A0

AC











#### TECHNICAL SPECIFICATIONS

Find out our Cut Out Sizes, Installation Instructions and more information about all of RODI solutions.

14 CUT OUT SIZES 16 INSTALLATION INSTRUCTIONS



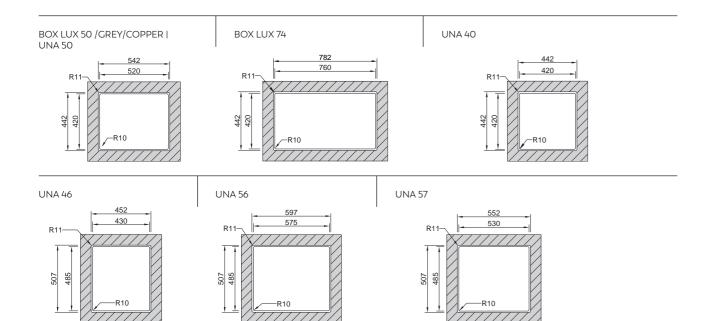
17 TYPES OF INSTALLATION 18 MATERIALS & FINISHINGS

### **TECHNICAL SPECIFICATIONS**

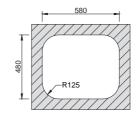
OVERMOUNT

BOX LUX 50/CREY/COPPER I BOX LUX 74 UNA 40 

INTEGRATED



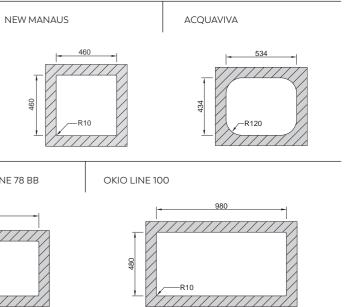
SKYPPER



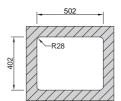


BOX LUX 74 UNA 40

F. DF

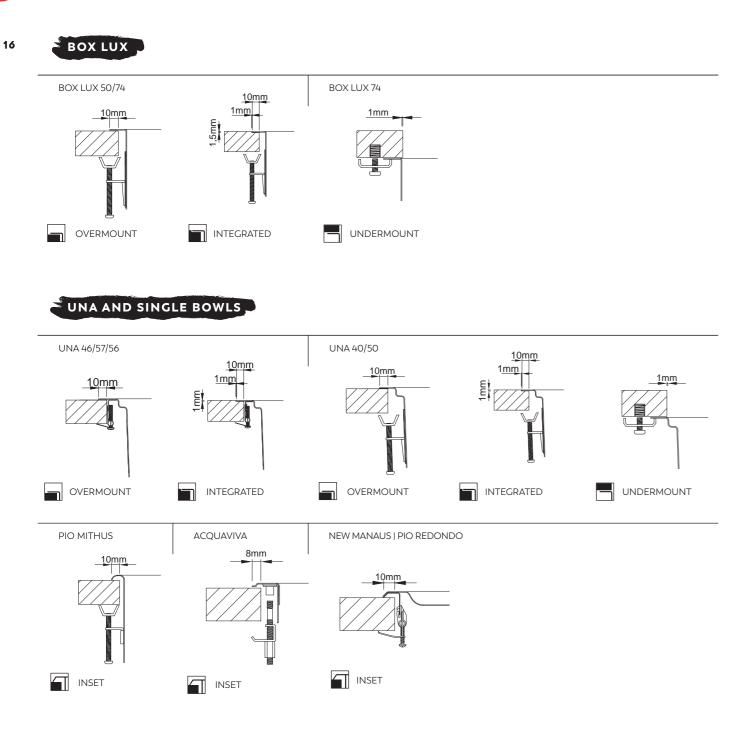






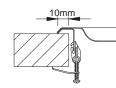


#### **INSTALLATION INSTRUCTIONS**



#### OKIO LINE AND SKYPPER

#### OKIO LINE 65/78/78BB/100 | SKYPPER







Sinks are essential pieces in your kitchen and when incorporated into your workbench they become an integral part of a workspace where the functionality matches the unique design of the brand. All the elements that make Rodi sinks so unique are the result of an intense work that has the fundamental goal to ally the exclusive design to the ease of use.





OVERMOUNT sits on the top of the worktop.





INTEGRATED





on the worktop.





UNDERMOUNT



Installed above the countertop, into a prepared cut-out plan, the sink

The sink is integrated flush in the worktop into a prepared cut-out plan, creating a single and smooth unit.

Installed above the countertop, into a prepared cut-out plan, this is one of the most conventional types of installation, where a small profilled edge appears

Installed bellow the countertop, into a prepared cut-out plan, this type of installation features a functional extension and an easy-to-clean workspace area.



Materials & finishings

The best solutions are made with the best materials. Following the guidelines of modern design, versatility, functionality, and ergonomics, our options create a set of accessories specially designed to complete our sinks, in order to create the ideal solution for your kitchen.

#### STEEL FINISHES

167-17-1 197-17-18-1

PVD

RODI uses solely premium quality AISI 304 18/10 stainless steel for its entire kitchen sinks range.



Superior finishing used in all RODI ELITE.

#### POLISHED This finishing is used in RODI

SELECTION and RODI LIGHT. Finition standard, type brilliant.

#### NOT POLISHED

This finishing is used in OKIO LNE, SIT-ON and SINGLE BOWLS. Finition standard, type not brilliant.

PVD (Physical Vapor Deposition) is a thin high adhesion ceramic coating with a superior hardness, high resistance to oxidation, chemically inert and biocompatible.

**PVD GREY** 

#### **PVD COPPER** Ceramic coating in copper color.



Ceramic coating in grey color.

# Cleaning and maintenance

Stainless steel is a metal alloy, composed of two major elements which are chrome and nickel. Chrome gives stainless steel its luster and durability while nickel provides hardness and strength. For proper maintenance make sure to follow the correct procedures when taking care of your stainless steel sink.



DON'T CUT Do not cut directly on the kitchen sink surface. Use a specific accessory.



RINSE Wash abundantly the kitchen sink after each use with water, mild soap or neutral detergent. Drying is extremely important. Use a smooth cloth to do so.



LEAVE THE SINK EMPTY Don't leave sponges, metallic objects, rubber mats, any abrasive materials or substances, cleaning detergents or acids (hydrochloric, sulphuric), nor food remains on the kitchen sink. Prolonged exposure to any of this can cause corrosion.



**TAKE CARE WITH** WARM OBJECTS Do not place warm objects such as pans or trays on the kitchen sink.



Decoration details and the environments in this catalogue/table have an informational purpose only. As a result of RODI's strong investment in research and development, the ranges in this catalogue can be improved. We, therefore, reserve the right to change any features and equipment that are part of this catalogue/table without previous notice.



its all about us and the Good life we Spend together

sinks.rodi.pt

RODI INDUSTRIES, S.A. P.O. BOX 1 | EIXO - 3801-551 - AVEIRO | PORTUGAL

rodi@rodi.pt



LIIKKALANKUJA 6 | 00950 HELSINKI | FINLAND

+358 9 755 131 carlocasagrande.fi tilaukset@carlocasagrande.fi